Fax: +974 444 19578

ا**لبنك التجاري للخدمات المالية (ذ.م.م.)** ص.ب ٢٣٢٣، الدوحة، قطر هاتف: ٩٧٢٢ ع٩٧٤ + فاكس : ٩٧٧٨ ع٩٤٤ ع٩٧٨+



September 6, 2022

GLOBAL MARKETS

Indices	Closing	Cha	nge	Perforn	nance
muices	Level	Value	(%)	MTD (%)	YTD (%)
Global					
S&P 500	3,924.3	NA	NA	(1.1)	(17.7)
Dow Jones Ind. Average	31,318.4	NA	NA	(1.1)	(13.8)
Nasdaq 100	12,098.4	NA	NA	(1.4)	(25.9)
FTSE 100	7,287.4	6.2	0.1	1.9	(1.3)
DAX 30	12,760.8	(289.5)	(2.2)	1.0	(19.7)
CAC 40	6,093.2	(74.3)	(1.2)	1.0	(14.8)
BIST 100	3,358.4	135.6	4.2	6.9	80.8
Nikkei	27,619.6	(31.2)	(0.1)	(0.0)	(4.0)
Hang Seng	19,225.7	(226.4)	(1.2)	(0.7)	(16.9)
Shanghai Composite	3,199.9	13.4	0.4	0.5	(12.5)
BSE Sensex	59,246.0	442.7	0.8	0.1	0.9
GCC					
QE Index	13,038.0	(100.4)	(8.0)	(1.1)	13.4
Saudi Arabia (TASI)	12,099.8	(94.5)	(8.0)	(0.4)	7.6
UAE (ADX)	9,686.8	(67.7)	(0.7)	(0.3)	14.9
UAE (DFM)	3,354.4	(39.9)	(1.2)	(0.6)	6.2
Kuwait (KSE)	7,569.1	(31.4)	(0.4)	(1.0)	8.5
Oman (MSM)	4,619.8	17.8	0.4	0.3	11.5
Bahrain (BAX)	1,920.1	(1.8)	(0.1)	0.1	7.0
MSCI GCC	784.1	0.2	(0.9)	(0.8)	6.0
Dow Jones Islamic	4,939.9	(14.0)	(0.3)	(0.5)	(23.5)
Commodity					
Brent (USD/bbl)	95.7	2.7	2.9	(8.0)	23.1
WTI (USD/bbl)	88.6	1.7	1.9	(1.1)	17.7
Natural Gas (USD/mmBTU)	8.7	(0.1)	(1.1)	(4.8)	132.8
Gold Spot (USD/t oz.)	1,710.1	0.3	0.0	(0.2)	(6.4)
Copper (USD/lb)	3.5	0.0	1.3	(1.5)	(22.2)
Source: Refinitiv Eikon					

QATAR MARKET OVERVIEW

GCC Fundamentals	P/E	P/B	Dividend	Value Traded
	(x)	(x)	Yield (%)	(USD mn)
Qatar All Share	14.7	1.6	3.4	123.5
DSM 20	14.7	1.7	3.4	97.3
Saudi Arabia (TASI)	19.1	2.8	2.8	1,208.7
UAE (ADX)	20.1	2.7	2.0	359.4
UAE (DFM)	9.6	1.1	3.2	5.8
Kuwait (KSE)	12.9	1.6	2.7	149.1
Oman (MSM)	12.5	0.9	4.6	4.4
Bahrain (BAX)	7.1	1.0	0.0	1.7

Qatar Trading Activity	Close	ose 1D Change		Perforn	nance	Vol.	P/E
	Price	Value	(%)	YTD (%)	YoY (%)	('000)	TTM
Top Gainers							
QATAR NAVIGATI	11.6	0.5	4.8	51.9	55.1	1,745.6	14.2
EZDAN HOLIDING	1.4	0.0	2.2	2.4	(12.2)	21,143.9	NA
QATAR FUEL CO	19.2	0.4	2.1	4.9	7.5	630.6	18.8
QATARI INV GRP	2.0	0.0	1.8	(9.9)	(20.6)	3,431.7	10.3
QA ISLAMIC INS	8.9	0.1	1.4	11.2	14.6	100.0	13.4
Top Losers							
OOREDOO QSC	8.8	(0.2)	(2.2)	25.4	26.7	668.8	11.4
MANNAI CORP	13.0	(0.3)	(2.2)	173.6	225.0	365.5	50.2
QNB	19.6	(0.4)	(2.0)	(2.9)	3.2	3,487.6	14.5
QA COMM BK	7.0	(0.1)	(1.9)	3.9	17.5	5,230.0	13.2
GULF WAREHOUSI	4.5	(0.1)	(1.8)	(0.5)	(11.5)	245.1	11.4

Source: Refinitiv Eikon; Note: Prices are in local currency.

MARKET COMMENTARY

Global

Wall Street was closed on Monday, due to Labor Day.

European shares tumbled after Russia extended a halt on gas flows down the Nord Stream 1 pipeline to Europe, sparking worries over energy prices and growth and spurring governments to announce emergency measures. The Europe-wide STOXX 600 index fell 1.6%. London's FTSE 100 was 0.1% lower and Germany's DAX was down 2.2% on the day.

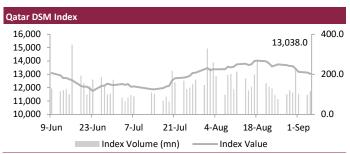
Japan's Nikkei index fell 0.1% for a fourth straight session, tracking Wall Street's weak performance last week, amid absence of market-moving cues due to a US market holiday. China's blue-chip stocks fell, led by consumer staples amid tightening COVID-19 curbs in some big cities, while foreign investors also dumped Chinese shares. Hong Kong's Hang Seng index fell 1.2% while the Shanghai Composite rose 0.4%.

GCC

Middle East stock markets ended in red on Monday trade with Dubai leading the losses. Saudi Arabia's benchmark index fell 0.8%, with Saudi National Bank decreasing 1.9% and Al Rajhi Bank easing 0.8%. Dubai index dropped 1.3%, extending losses for a fourth straight session. Emaar Properties dived 2%, following a weak outlook on Dubai housing market on the back of an increase in borrowing costs. Abu Dhabi's index lost 0.7%, pressured by a 1.2% decrease in First Abu Dhabi Bank.

Qatar

The Qatar benchmark index declined 0.8%, extending losses to a sixth consecutive session hit by Ooredoo (-2.2%) and Mannai Corporation also (-2.2%) were the top losers of the day. Out of the 45 traded stocks, 21 advanced, 22 declined and 2 remained unchanged. Total traded volume in the market was lower than the previous trading session. The Transportation index up 1.9% and the Insurance index advanced by 0.4% while Telecoms index down by 2%.



Source: Refinitiv Eikon

QE Sector Indices	Closing Level	1D Change (%)
Banks & Financial Services	5,342.2	(1.6)
Consumer Goods & Services	9,002.9	1.1
Industrials	4,810.7	(0.3)
Insurance	2,616.8	0.4
Real Estate	1,910.9	(0.7)
Telecoms	1,282.8	(1.9)
Transportation	4,739.9	1.2

bourcer negiment Emon		
Qatar Trading Summary	Buy (%)	Sell (%)
Qatari Individuals	38.2	33.2
Qatari Institutions	13.6	23.3
Qatari – Total	51.8	56.6
Foreign Individuals	14.5	13.1
Foreign Institutions	33.7	30.3
Foreign – Total	48.2	43.4

Source: Qatar Exchange

PO Box 3232, Doha, State of Qatar Tel: +974 4449 5522 Fax: +974 444 19578 **البنك التجاري للخدمات المالية (ذ.م.م.)** ص.ب ٢٣٣٣، الدوحة، قطر هاتف: ٩٧٢٢ ع٩٧٤ + فاكس: ٩٧٧٨ ع٩٤٤ ع٩٧٨+



September 6, 2022

GLOBAL NEWS

- CVS Health Corp on Monday agreed to buy home healthcare services company Signify Health for about USD 8bn in cash, a move that will enable one of the largest US healthcare companies to provide further care management to patients in their homes. (Source: Reuters)
- Power demand in California is approaching record levels due to high temperatures, prompting the state grid operator to increase its calls for consumers to reduce electricity use in the afternoons and evenings to avoid outages. (Source: Reuters)
- Germany intends to keep two of its three remaining nuclear power plants on standby beyond a year-end deadline to phase out the fuel entirely, to ensure it has enough electricity to get through the winter as it faces a gas supply shortage. (Source: Reuters)
- Even with a new government plan to spend EUR 65bn (USD 64.49bn) to protect energy customers and businesses from rising inflation, Germany, Europe's largest economy, remains on track for a recession. (Source: Reuters)
- ▶ A Japanese government panel tasked with addressing rising prices and wage issues will meet to discuss additional policy measures that should be implemented. The government should consider reviewing and increasing subsidies for regional revitalization. (Source: Mainichi)
- Budgetary requests from Japanese government offices totaled JPY 110.05tn (USD 784bn) for the fiscal year beginning in April next year, the second highest on record, according to the Finance Ministry, despite record defense spending and rising social security costs. (Source: Mainichi)
- In China, business registrations increased steadily in the H1-22, indicating a resilient and vibrant economy despite multiple challenges. At the end of Q2-22, there were 161mn registered market entities, a 4.4% increase from 2021. (Source: China Daily)
- Since its inception a year ago, the Beijing Stock Exchange has grown into a haven for technologically advanced SME, and new mechanisms and products in the works, including the launch of a BSE 50 index, will further stimulate the development of innovative SMEs and the maturity of the Chinese capital market. (Source: China Daily)
- The Israeli Cabinet approved a recent aviation agreement with Turkey as part of the normalization of relations, clearing the way for Israeli airlines to resume flights to Turkey after a 15-year hiatus. (Source Daily Sabah)

GCC NEWS

- Spinneys, a locally owned supermarket, and Aster Pharmacy, a leading pharmacy retailer, have partnered to bring the first holistic wellness concept to Spinneys stores across the UAE. The JV, which is set to launch in the Q4-22, is a direct response to the growing consumer demand for more accessible, high-quality products that improve their health and well-being. (Source: Trade Arabia)
- The UAE's non-oil economy expanded at its fastest rate in more than three years in August, as business conditions improved due to higher sales. The seasonally adjusted S&P Global UAE PMI Index rose from 55.4 in July to 56.7 in August, the highest recorded reading since June 2019. (Source: Zawa)
- ▶ DAMAC, a Dubai-based property developer, has awarded new contracts totaling AED 313.5mn (USD 85.3mn) for its master development, which includes the construction of nearly 200 villas. The contracts awarded to Engineering Construction & Reconstruction include the main works for the DAMAC Hills development's cluster of 190 villas. (Source: Zawya)
- Bloom Holding, a leading UAE real estate developer, has announced the opening of Toledo, the second phase of its fully integrated and all-

- inclusive Abu Dhabi community Bloom Living. This follows the remarkable success of the first phase, Cordoba, which sold out within four hours of going on the market and is scheduled to be delivered in Q4-24. (Source: Trade Arabia)
- First Abu Dhabi Bank has announced a collaboration with Silver Birch Finance Limited to provide inventory solutions to their local and international clients. This collaboration enables FAB and Silver Birch to provide a variety of inventory solutions to meet the needs of specific clients. (Source: Emirates News Agency)
- Non-oil private sector activity and new orders in Saudi Arabia reached a ten-month high, while cost pressures eased further. The seasonally adjusted S&P Global Saudi Arabia PMI rose to 57.7 in August from 56.3 in July, its highest since October 2021. (Source: Zawya)
- The mining sector is expected to contribute over SAR 88bn (USD 23.41bn) to the Saudi Arabia's GDP and create more than 47,000 jobs by 2040, according to a top official. (Source: Arab News)
- Siwar Foods, a Saudi FMCG company, has signed a formal agreement with Saudi Airlines Catering Company to collaborate on food solutions for various business segments. In Saudi Arabia, the market for readyto-eat and time-saving foods is expanding. (Source: Trade Arabia)
- Deutsche Hospitality, the umbrella brand of the German hotel company Steigenberger Hotels, has announced the opening of Intercity Hotel Muscat, its latest development in Oman. The 273-room hotel is the hotel chain's third in the sultanate. (Source: Trade Arabia)
- The Ammonia Project in Dhofar Governorate has begun production, according to OQ, a global integrated energy group. With an investment cost of USD 463mn, the Project is one of OQ's key strategic projects. The plant is designed to produce 1,000 metric tons of ammonia per day. (Source: Oman Observer)
- Investcorp, a leading global alternative investment firm, announced that its European Real Estate business sold the Ko3 office building at Kolner Straße 3 in Eschborn, Germany, to CONREN Land in an off-market transaction. (Source: Zawya)
- The shareholders of KIPCO, Kuwait Projects Company approved the merger by amalgamation with Qurain Petrochemical Industries Company at the Extraordinary General Assembly Meeting. The quorum for the EGM was 85.77%. (Source: Zawya)

QATAR NEWS

- Qatar Islamic Bank has announced the opening of its newest branch at Place Vendôme. With the opening of its new branch, QIB has expanded its footprint in Qatar, bringing together relationship banking and technology to provide its customers with a hybrid banking experience. (Source: The Peninsula)
- As the country's visitors and guests increased, hotels in Qatar saw solid growth in occupancy rates and revenues in July 2022. The country's hospitality sector is expected to see an increase in demand because of government initiatives and the upcoming FIFA World Cup Qatar 2022. (Source: The Peninsula)
- Qatar's financial sector is well-managed, and various measures have been put in place to combat financial crimes and prevent them from spreading in the country, even though more than 1.5mn visitors are expected to visit during the 2022 FIFA World Cup. (Source: The Peninsula)
- Credit Suisse will expand in Qatar through a partnership with the Investment Promotion Agency of the Gulf country. It plans to hire up to 100 people in the next few years across its wealth management, investment banking, and asset management divisions, as well as through the establishment of a technology and engineering hub. (Source: Reuters)

Commercial Bank Financial Services (L.L.C.)
PO Box 3232, Doha, State of Qatar
Tel: +974 4449 5522
Fax: +974 444 19578

البنك التجاري للخدمات المالية (ذ.م.م.) ص.ب ٢٣٧٣، الدوحة، قطر هاتف: ٩٥٥٢ ع٩٧٤+ فاكس: ٩٧٧٨ ع٩٧٤ ع٩٧٨+



September 6, 2022

FX RATES

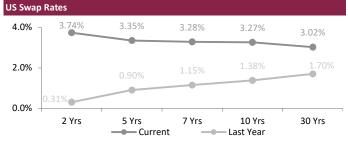
Currencies	Value	Currencies	Value
EUR/USD	0.9956	USD/QAR	3.6768
USD/JPY	140.5900	EUR/QAR	3.6606
GBP/USD	1.1543	JPY/QAR	0.0262
USD/CHF	0.9796	GBP/QAR	4.2441
USD/CAD	1.3141	CHF/QAR	3.7534
AUD/USD	0.6795	CAD/QAR	2.7980
NZD/USD	0.6095	AUD/QAR	2.4984
USD/INR	79.2830	INR/QAR	0.0464
USD/TRY	18.2108	TRY/QAR	0.2019
USD/ZAR	17.1699	ZAR/QAR	0.2141
USD/BRL	5.1516	BRL/QAR	0.7137
6 5 6 11 51			

Source: Refinitiv Eikon

INTERBANK OFFERING & US SWAP RATES

Duration	Overnight	1 Week	1 Month	3 Month	1 Year
LIBOR	2.31	0.08	2.66	3.16	4.22
EURIBOR	(0.65)	(0.07)	0.31	0.76	1.90
QAIBOR	2.25	2.25	2.35	2.45	2.75
SAIBOR	2.60	2.53	2.63	3.19	4.12
EIBOR	2.30	2.39	2.64	3.01	3.80
BMIBOR	3.08	3.32	4.04	4.14	5.12
KIBOR	1.56	2.06	2.31	2.63	3.19

Source: Refinitiv Eikon

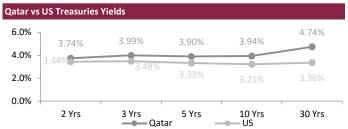


Source: Refinitiv Eikon

FX Commentary

The USD traded 0.4% lower at 109.60, after touching 20-year peak on Monday. The EUR/USD traded up 0.9% at 0.9926 after Russia halted the supply of gas to Europe, raising fears of energy shortages as winter approaches. The GBP/USD went up 0.4% at 1.1513 PMI survey data showed that Germany's services sector contracted for a second month running in August. The USD/JPY traded up 0.04% at 140.59 remaining above the key 140 area, after data showed that Japan's services sector shrank for a second straight month in August. The USD/CNY traded 0.5% higher at 6.9328 to its weakest level in more than two years despite Caixin data showing earlier that the country's services sector grew more than expected. The USD/CAD traded down 0.02% at 1.3141. The risk-sensitive AUD/USD traded up 0.1% at 0.6795. The NZD/USD went up 0.8% at 0.6095.

SOVEREIGN YIELD CURVES & CDS SPREAD



Source: Refinitiv Eikon, Investing.com

5 Years CDS	Spread	6M Change
US	19.9	5.2
UK	25.3	9.7
Germany	16.0	1.0
France	25.0	0.0
Italy	151.7	41.8
Greece	169.6	24.2
Russia	12,840.2	8,027.9
Japan	21.3	2.7

5 Years CDS	Spread 6M	l Change
Turkey	744.1	61.4
Brazil	248.6	19.2
Egypt	934.8	(45.9)
Abu Dhabi	48.3	(7.1)
Bahrain	282.4	(13.8)
Dubai	119.8	27.7
Qatar	48.8	(7.6)
Saudi Arabia	50.3	(6.1)

Source: Refinitiv Eikon, worldgovernmentbonds.com

ECONOMIC CALENDAR

Time	Country	Event	Period	Survey	Prior
11:30	Germany	Industrial Orders MoM	Jul	-0.2%	-0.4%
11:30	Germany	Manufacturing O/P Cur Price SA	Jul	NA	2.2%
11:30	Germany	Consumer Goods SA	Jul	NA	138.5
14:00	UK	All-Sector PMI	Aug	NA	51.8
19:15	US	S&P Global Comp Final PMI	Aug	NA	45.0
19:15	US	S&P Global Svcs PMI Final	Aug	NA	44.1
19:30	US	ISM N-Mfg PMI	Aug	55.5	56.7
13:00	Euro Zone	S&P Global Cons PMI	Aug	NA	45.7
13:00	Germany	S&P Global Cons PMI	Aug	NA	43.7
13:00	France	S&P Global Cons PMI	Aug	NA	48.6
13:00	Italy	S&P Global Cons PMI	Aug	NA	46.2
14:00	UK	S&P Global/CIPS Cons PMI	Aug	48.0	48.9
21:00	US	6M Bill Auc - TA	6 Sep	NA	47,11,58,90,800
21:00	US	6M Bill Auc - HR	6 Sep	NA	3.235%
21:00	US	6M Bill Auc - BTC	6 Sep	NA	2.880
21:00	US`	6M Bill Auc - HAP	6 Sep	NA	81.790%

Source: Refinitiv Eikon

البنك التجاري للخدمات المالية (ذ.م.م.) ص.ب ٢٣٣٣، الدوحة، قطر هاتف: ٩٧٤ ع٩٧٤ + فاكس: ٩٧٧٨ ع٩٧٤ +



September 6, 2022

QSE MAIN FINANCIAL INDICATORS (as on 5th September 2022)

Company Com	QSE WAIT THATCHE	Dividend Yield	P/B Ratio	P/E Ratio	EPS	BV/Share	Stock Price	
ONB	Company							Company
الحياد المعادلة العياد المعادلة العياد ال	QNB							QNB
Comm. Sank of Qatar 2.28 1.17 13.22 0.50 5.95 7.01 12.44 14.00 14	•							·
العالم ا								
Anii Bank 3.43 1.40 1.49 0.27 2.89 4.17 1.63 1.64 1.64 1.65 1	·							
العلي العدال ال								
Rayan 3.89 1.70 21.86 0.22 3.20 4.37 1.90 1.90 1.91 1.90 1.91 1.90 1.91 1.90 1.91 1.90 1.91 1.90 1.91 1.90 1.91 1.90 1.91 1.90								
Clart First Bank (QFC) 0.00 1.39 7.10 0.20 0.72 1.34 QFC Up Part National Leasing 0.00 0.66 1092.50 0.04 1.35 0.87 0.15 Diala 0.00 1.89 41.10 0.07 1.74 1.51 1.45 Subject of the part of the								
العادة 0.00 1.89 41.10 0.07 1.74 1.51 1.51 1.54	-	0.00	1.39	7.10	0.20	0.72	1.34	
العالم ا	` '	0.00		1092.50	-0.04	1.35		
Imma	Dlala	0.00	1.89	41.10	0.07	1.74	1.51	
Banks Financial Services 2.77 1.70 15.78 0.72 4.93 1.78	Qatar Oman	1.32	0.86	143.73	0.02	0.93	0.76	قطروعمان
كراد كراد العناس المسلم الم	Inma	0.84	2.25	33.92	0.11	2.57	5.97	
كراد كراد العناس المسلم الم	Banks & Financial Services	2.77	1.70	15.78	0.72	4.93		البنوك والخدمات المالية
السلام Salam International 0.00 0.64 20.20 0.05 1.36 0.89 1.46 0.48 1.46 0.48 1.46 0.48 1.46 0.28 1.46 0.28 1.46 0.28 1.46 0.28 1.46 0.28 1.46 0.28 1.46 0.28 1.46 0.28 1.46 0.28 1.46 0.28 0.28 0.29 0.20	Zad Holding Company	3.44	3.59	27.07	0.69	5.60	17.98	
Medicare 3.33 2.10 25.46 0.28 3.66 7.50 1	Qatar German Co. Med	0.00	7.21	184.43	0.01	0.28	2.13	الطبية
Medicare 3.33 2.10 25.46 0.28 3.66 7.50 الحيايات Cinema 1.74 1.58 87.24 0.03 2.94 3.45 3.45 1.58 87.24 0.03 2.94 3.45 3.45 2.41 3.65 2.16 18.79 0.98 9.09 19.17 3.45 2.61 3.68 2.00 0.01 1.51 3.08 2.03 3.08 2.03 0.04 3.08 3.08 3.08 2.03 0.04 3.09 7.75 18.05 0.04 3.00 1.08 2.03 0.04 3.00 1.09 1.03 0.04 3.50 0.01 1.08 2.03 0.04 3.50 0.01 1.00 0.03 0.09 3.57 3.42 2.03 0.04 4.07 4.95 3.57 3.42 2.03 0.04 4.07 4.95 0.03 0.02 2.19 0.03 0.02 2.19 0.03 0.02 2.19 0.03 0.02 2.19 <td>Salam International</td> <td>0.00</td> <td>0.64</td> <td>20.20</td> <td>0.05</td> <td>1.36</td> <td>0.89</td> <td></td>	Salam International	0.00	0.64	20.20	0.05	1.36	0.89	
المناوية العالم	Medicare	3.33	2.10	25.46	0.28	3.66	7.50	
viridam 0.00 2.02 0.00 -0.37 1.54 3.08 (०००) Mannai Corp. 2.31 2.84 50.20 0.61 4.81 12.99 дераны Al Meera 4.99 2.43 19.47 0.98 7.75 18.05 18.05 Baladna 3.26 1.39 32.50 0.07 1.19 1.63 18.06 Julia 3.76 1.98 21.03 0.34 3.50 1.98 1.04 1.04 3.50 3.51 0.94 9.77 0.29 3.57 3.42 1.00 1.00 1.00 3.61 0.00 1.00 3.57 3.42 1.00 1	Cinema	1.74	1.58	87.24	0.03	2.24	3.45	االسينما
Mannai Corp. 2.31 2.84 50.20 0.61 4.81 12.99 12.95 18.05	Qatar Fuel	3.96	2.16	18.79	0.98	9.09	19.17	قطر للوقود
Mannai Corp. 2.31 2.84 50.00 0.61 4.81 12.99 12.90 12.90 12.90 13.90	Widam	0.00	2.02	0.00	-0.37	1.54	3.08	
المراقب المعادلة الم	Mannai Corp.	2.31	2.84	50.20	0.61	4.81	12.99	
البناد المعالمات المعالما	Al Meera	4.99	2.43	19.47	0.98	7.75	18.05	
Ind. Manf. Co. 3.51 0.94 9.77 0.29 3.57 3.42 ساكت الأسمنت National Cement Co. 6.06 1.09 13.40 0.34 4.67 4.95 mulber of the month Industries Gatar 5.57 2.79 10.88 1.34 6.53 17.95 mulber of the m	Baladna	3.26	1.39	32.50	0.07	1.19	1.63	بلدنا
National Cement Co. 6.06 1.09 13.40 0.34 4.67 4.95 ساستندي Industries Qatar 5.57 2.79 10.88 1.34 6.53 17.95 صناعات Durishing 0.00 1.72 34.79 0.03 0.92 2.19 Electricity & Water 4.32 1.53 14.89 1.33 10.74 18.51 1.50 Aamal 4.35 0.94 21.83 0.05 1.25 1.15 1.50 Gulf International 0.00 1.09 16.80 0.03 1.75 2.01 1.36 2.49 1.34 1.56 2.91 1.34 1.56 2.91 1.34 1.36 2.49 1.34 1.56 8.81 0.15 1.14 1.83 1.56 8.81 0.15 1.14 1.83 1.34 1.34 1.34 1.34 1.34 1.34 1.34 1.34 1.34 1.34 1.34 1.34 1.34 1.34 1.34 1.34 1.	Consumer Goods & Services	3.76	1.98	21.03	0.34	3.50		الخدمات والسلع الاستهلاكية
Industries Qatar 5.57 2.79 10.88 1.34 6.53 17.95 10.00 1.72 34.79 0.03 0.92 2.19 10.00 1.72 34.79 0.03 0.92 2.19 10.00 1.72 34.79 10.03 10.74 18.51 10.74 10.75	Ind. Manf. Co.	3.51	0.94	9.77	0.29	3.57	3.42	التحويلية
The Investors 0.00 1.72 34.79 0.03 0.92 2.19 1.15 1.1	National Cement Co.	6.06	1.09	13.40	0.34	4.67	4.95	الاسمنت
Electricity & Water 4.32 1.53 14.89 1.33 10.74 18.51 كيرياء وماء وماء وماء وماء وماء وماء وماء وم	Industries Qatar	5.57	2.79	10.88	1.34	6.53	17.95	صناعات قطر
Aamal 4,35 0.94 21.83 0.05 1.25 1.15 Uniful current of Gulf International Mesaieed 4.42 1.87 15.72 0.15 1.36 2.49 مسيعيل Investment Holding 0.00 1.72 34.79 0.03 0.92 2.19 Amball of Lange of	The Investors	0.00	1.72	34.79	0.03	0.92	2.19	المستثمرين
Aamal 4,35 0.94 21.83 0.05 1.25 1.15 Uniful current of Gulf International Mesaieed 4.42 1.87 15.72 0.15 1.36 2.49 مسيعيل Investment Holding 0.00 1.72 34.79 0.03 0.92 2.19 Amball of Lange of	Electricity & Water	4.32	1.53	14.89	1.33	10.74	18.51	كهرياء وماء
Mesaieed 4.42 1.87 15.72 0.15 1.36 2.49 سيعيد السيعيد المسيعيد المس	Aamal	4.35	0.94	21.83	0.05	1.25	1.15	
استثمار القايضية المراقي المعارفة العالمية المراقي المعارفة العالمية المراقي المعارفة العالمية المعارفة المعارفة المعارفة العالمية المعارفة المعار	Gulf International	0.00	1.09	16.80	0.03	1.75	2.01	الخليج الدولية
QAMCO 4.38 1.56 8.81 0.15 1.14 1.83 طاحات Industrials 4.93 2.03 12.08 0.37 2.63 Locatal Catar Insurance 4.30 0.74 12.87 0.16 3.40 2.32 2.32 Education Education Education 2.32 2.32 2.32 2.32 2.34 2.25 2.33 0.96 12.12 0.15 2.38 2.25 0.57 2.83 2.05 3.33 2.32 2.32 2.33 2.25 1.57 21.21 0.16 2.07 3.33 2.25 1.57 21.21 0.16 2.07 3.33 8.90 3.21 1.337 0.57 2.83 8.90 3.90 2.02 2.02 2.03 1.77 5.33 8.90 2.02 2.03 1.77 5.33 8.90 2.02 2.03 1.77 5.33 8.91 2.02 3.03 2.02 3.02 3.02 3.02 3.02 3.02 3.02	Mesaieed	4.42	1.87	15.72	0.15	1.36	2.49	مسيعيد
Industrials 4.93 2.03 12.08 0.37 2.63 Qatar Insurance 4.30 0.74 12.87 0.16 3.40 2.32 فطر Doha Insurance 5.33 0.96 12.12 0.15 2.38 2.25 3.21 Illeration 0.00 0.35 25.28 0.11 5.86 2.05 3.23 Illeration 4.60 2.07 3.33 8.90 Illeration Illeration 4.60 2.07 3.33 8.90 Illeration Illeration 4.60 3.21 13.37 0.57 2.83 8.90 8.90 Illeration Illeration 8.90 1.00	Investment Holding	0.00	1.72	34.79	0.03	0.92	2.19	استثمار القابضة
Qatar Insurance 4.30 0.74 12.87 0.16 3.40 2.32 قطر Doha Insurance 5.33 0.96 12.12 0.15 2.38 2.25 3.21 Illusta 0.00 0.35 25.28 0.11 5.86 2.05 3.21 Alkhaleej Takaful 2.25 1.57 21.21 0.16 2.07 3.33 3.33 Islamic Insurance 4.50 3.21 13.37 0.57 2.83 8.90 9.00 Iclumic Insurance 4.50 3.21 13.37 0.57 2.83 8.90 9.00 Insurance 4.50 3.21 13.37 0.57 2.83 8.90 9.00 Insurance 4.50 3.21 13.37 0.57 2.83 8.90 9.00 United Dev. Company 3.66 0.74 14.33 0.20 3.02 3.02 3.02 United Dev. Company 3.66 0.49 14.88 0.09 3.11 1.50 3.55 2.84 Ezdan Holding 0.00 1.10 240.88 0.00 1.22 1.37 3.02 3.55 2.84 3.02 3.55 0.84 3.02 3.02 3.02 3.02	QAMCO	4.38	1.56	8.81	0.15	1.14	1.83	قامكو
Doha Insurance 5.33 0.96 12.12 0.15 2.38 2.25 1.57 1.12 1.15 1.586 2.05 1.16 1.16 1.15 1	Industrials	4.93	2.03	12.08	0.37	2.63		الصناعات
العامة الملاحة العنامية و العنامية العنامية و العنامية و العنامية و العنامية العنامية و العنامية العنامية و ا	Qatar Insurance	4.30	0.74	12.87	0.16	3.40	2.32	قطر
Alkhaleej Takaful 2.25 1.57 21.21 0.16 2.07 3.33 للخليج التكافلي Islamic Insurance 4.50 3.21 13.37 0.57 2.83 8.90 الاسلامية QLM 4.13 3.50 19.69 0.30 1.77 5.33 8.90 Insurance 3.77 0.74 14.33 0.20 3.02 3.02 United Dev. Company 3.66 0.49 14.88 0.09 3.11 1.50 3.51 Barwa 4.93 0.67 12.37 0.29 5.36 3.55 5.36 3.55 3.55 9.02 Ezdan Holding 0.00 1.10 240.88 0.00 1.22 1.37 1.37 0.29 5.36 3.55 0.87 1.31 1.32 1.31 1.32 1.32 1.32 1.32 1.33 1.22 1.37 0.29 5.36 3.55 3.55 3.55 2.32 1.37 1.32 1.32 1.33 1.23 1.23 0.29 5.36 3.55 0.87 1.32 1.33 1.33 1.33 1.33 1.33 1.33 1.33 1.33 1.33 1.33 1.33 1.33 1.33 1.34 1.34<	Doha Insurance	5.33	0.96	12.12	0.15	2.38	2.25	الدوحة
الأسلامية العلاقة الع	General Insurance	0.00	0.35	25.28	0.11	5.86	2.05	العامة
QLM 4.13 3.50 19.69 0.30 1.77 5.33 إلى	Alkhaleej Takaful	2.25	1.57	21.21	0.16	2.07	3.33	الخليج التكافلي
Insurance 3.77 0.74 14.33 0.20 3.02 United Dev. Company 3.66 0.49 14.88 0.09 3.11 1.50 Insurance 4.93 0.67 12.37 0.29 5.36 3.55 3.55 Insurance 4.93 0.67 12.37 0.29 5.36 3.55 3.55 9.00 Insurance 4.93 0.67 12.37 0.29 5.36 3.55 3.55 9.00 1.22 1.37 1.37 1.37 1.32 1.30 1.22 1.37 1.37 1.32 1.38 0.00 1.22 1.37 1.32 1.38 0.00 1.22 1.37 1.32 1.33 0.00 1.22 1.37 1.32 1.31 1.32 1.32 1.31 1.32 1.32 1.33 1.32 1.33 1.32 1.41 1.43 0.00 1.22 1.37 1.32 1.41 1.43 0.00 1.22 1.38 1.32 1.32 1.34 1.32 1.32 1.33 1.32 1.41 1.43 0.00 1.51 1.51 1.51 1.51 1.52 1.53 1.52 1.53 1.54 1.55 1.54 1.55 1.	Islamic Insurance	4.50	3.21	13.37	0.57	2.83	8.90	الاسلامية
Insurance 3.77 0.74 14.33 0.20 3.02 United Dev. Company 3.66 0.49 14.88 0.09 3.11 1.50 Insurance 4.93 0.67 12.37 0.29 5.36 3.55 3.55 Insurance 4.93 0.67 12.37 0.29 5.36 3.55 3.55 9.00 Insurance 4.93 0.67 12.37 0.29 5.36 3.55 3.55 9.00 1.22 1.37 1.37 1.37 1.32 1.30 1.22 1.37 1.37 1.32 1.38 0.00 1.22 1.37 1.32 1.38 0.00 1.22 1.37 1.32 1.33 0.00 1.22 1.37 1.32 1.31 1.32 1.32 1.31 1.32 1.32 1.33 1.32 1.33 1.32 1.41 1.43 0.00 1.22 1.37 1.32 1.41 1.43 0.00 1.22 1.38 1.32 1.32 1.34 1.32 1.32 1.33 1.32 1.41 1.43 0.00 1.51 1.51 1.51 1.51 1.52 1.53 1.52 1.53 1.54 1.55 1.54 1.55 1.	QLM	4.13	3.50	19.69	0.30	1.77	5.33	كيو إل إم
Barwa 4.93 0.67 12.37 0.29 5.36 3.55 3.55 Ezdan Holding 0.00 1.10 240.88 0.00 1.22 1.37 1.37 Mazaya 0.00 1.01 0.00 -0.21 0.85 0.87 0.87 Acal Estate 3.54 0.63 15.53 0.04 1.86 0.00 0.00 Ocredoo 3.41 1.18 11.38 0.01 6.63 8.80 Ooredoo Vodafone Qatar 3.70 1.51 16.74 0.08 1.09 1.62 0.00 Vedaron Navigation 3.42 1.39 12.65 0.19 3.47 11.60 0.00 Catar Navigation 2.59 0.84 14.21 0.64 12.96 11.60 11.60 Gulf warehousing Co 2.21 1.25 11.43 0.38 3.53 4.52 0.50 Nakilat 3.13 2.12 14.69 0.24 1.58 3.84 3.84 Transportation 2.87 1.32 14.11 0.32 3.52 3.52	Insurance	3.77	0.74	14.33	0.20	3.02		
Ezdan Holding 0.00 1.10 240.88 0.00 1.22 1.37 العقابات Mazaya 0.00 1.01 0.00 -0.21 0.85 0.87 مزايا Real Estate 3.54 0.63 15.53 0.04 1.86 8.80 Ooredoo Vodafone Qatar 3.70 1.51 16.74 0.08 1.09 1.62 3.62 1.09 Velocities 3.42 1.39 12.65 0.19 3.47 11.60 11	United Dev. Company	3.66	0.49	14.88	0.09	3.11	1.50	المتحدة للتنمية
Mazaya 0.00 1.01 0.00 -0.21 0.85 0.87 مزايا Real Estate 3.54 0.63 15.53 0.04 1.86 8.80 Ooredoo Ooredoo 3.41 1.18 11.38 0.01 6.63 8.80 Ooredoo Vodafone Qatar 3.70 1.51 16.74 0.08 1.09 1.62 1.62 Vodafone Qatar 3.42 1.39 12.65 0.19 3.47 1.60 11.60 11.60 Vatar Navigation 2.59 0.84 14.21 0.64 12.96 11.60 11	Barwa	4.93	0.67	12.37	0.29	5.36	3.55	بروة
Real Estate 3.54 0.63 15.53 0.04 1.86 1.86 Ooredoo 3.41 1.18 11.38 0.01 6.63 8.80 Ooredoo Vodafone Qatar 3.70 1.51 16.74 0.08 1.09 1.62	Ezdan Holding	0.00	1.10	240.88	0.00	1.22	1.37	إزدان القابضة
Ooredoo 3.41 1.18 11.38 0.01 6.63 8.80 Ooredoo Vodafone Qatar 3.70 1.51 16.74 0.08 1.09 1.62 1.64 1.62 1.64 1.64 1.66 <	Mazaya	0.00	1.01	0.00	-0.21	0.85	0.87	مزايا
Vodafone Qatar 3.70 1.51 16.74 0.08 1.09 1.62 1.62 Telecoms 3.42 1.39 12.65 0.19 3.47 1.60 1.60 Qatar Navigation 2.59 0.84 14.21 0.64 12.96 11.60 11.60 Gulf warehousing Co 2.21 1.25 11.43 0.38 3.53 4.52 Nakilat 3.13 2.12 14.69 0.24 1.58 3.84 Transportation 2.87 1.32 14.11 0.32 3.52	Real Estate	3.54	0.63	15.53	0.04	1.86		العقارات
Telecoms 3.42 1.39 12.65 0.19 3.47 12.65 11.60 Qatar Navigation 2.59 0.84 14.21 0.64 12.96 11.60 11.60 Gulf warehousing Co 2.21 1.25 11.43 0.38 3.53 4.52 4.52 Nakilat 3.13 2.12 14.69 0.24 1.58 3.84 3.84 Transportation 2.87 1.32 14.11 0.32 3.52	Ooredoo	3.41	1.18	11.38	0.01	6.63	8.80	
Telecoms 3.42 1.39 12.65 0.19 3.47 12.65 11.60 Qatar Navigation 2.59 0.84 14.21 0.64 12.96 11.60 11.60 Gulf warehousing Co 2.21 1.25 11.43 0.38 3.53 4.52 4.52 Nakilat 3.13 2.12 14.69 0.24 1.58 3.84 3.84 Transportation 2.87 1.32 14.11 0.32 3.52	Vodafone Qatar		1.51	16.74	0.08		1.62	
Gulf warehousing Co 2.21 1.25 11.43 0.38 3.53 4.52 Nakilat 3.13 2.12 14.69 0.24 1.58 3.84 Transportation 2.87 1.32 14.11 0.32 3.52	Telecoms	3.42	1.39	12.65	0.19	3.47		
Nakilat 3.13 2.12 14.69 0.24 1.58 3.84 Transportation 2.87 1.32 14.11 0.32 3.52	Qatar Navigation	2.59	0.84	14.21	0.64	12.96	11.60	الملاحة
Transportation 2.87 1.32 14.11 0.32 3.52	Gulf warehousing Co	2.21	1.25	11.43	0.38	3.53	4.52	
	Nakilat	3.13	2.12	14.69	0.24	1.58	3.84	ناقلات
	Transportation	2.87	1.32	14.11	0.32	3.52		النقل
	Market	2.73	2.17	18.77	0.31	2.71		

. Source: Refinitiv Eikon; Note: The above-mentioned indicators were calculated according to the latest reliable financial data.

DISCLAIMER

It is understood that any opinions expressed by Commercial Bank Financial Services or its affiliates as to the commentary, market information, and future direction of prices of specific securities reflects the views of the individual analyst who issued them, and not necessarily represent the views of Commercial Bank Financial Services or its affiliates in any way. In no event shall CBFS or its affiliates have any liability for any direct or indirect losses incurred in connection with any decision made, action or inaction taken by any party in reliance upon the information provided in this materials or for any delays, inaccuracies, errors in, or omissions of the said information.



Contact: Commercial Bank Financial Services Dealing Room +974 - 44495050 www.cbfin.qa